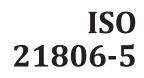
INTERNATIONAL STANDARD



First edition 2020-09

R'S **Road vehicles — Media Oriented** Systems Transport (MOST) —

Part 5:

Transport layer and network layer conformance test plan

s--d'essais . .u Véhicules routiers — Système de transport axé sur les médias — Partie 5: Plan d'essais de conformité de la couche transport et de la couche réseau

Reference number ISO 21806-5:2020(E)



© ISO 2020

All rights reserved. Unless otherwise specified, or required in the context of its implementation, no part of this publication may be reproduced or utilized otherwise in any form or by any means, electronic or mechanical, including photocopying, or posting on the internet or an intranet, without prior written permission. Permission can be requested from either ISO at the address below or ISO's member body in the country of the requester.

ISO copyright office CP 401 • Ch. de Blandonnet 8 CH-1214 Vernier, Geneva Phone: +41 22 749 01 11 Email: copyright@iso.org Website: www.iso.org

Published in Switzerland

Contents

Fore	word		iv
Intro	oductio	n	v
1	Scon	e	
2		native references	
3		ns and definitions	
4	Symbols and abbreviated terms		
	4.1	Symbols	
_	4.2	Abbreviated terms	
5		ventions	
6	СТР	overview	
	6.1	Test set-up	
	6.2	CTP organisation	4
7	СТР	general information	
	7.1	CTC remarks	
		7.1.1 Timer naming	
		7.1.2 Deadlock prevention	
		7.1.3 Un-initialised logical node address	
		7.1.4 Addresses of MOST nodes in the LT	
		7.1.5 Device manufacturer information list	
		7.1.6 States of the node that contains the IUT7.1.7 Procedures	
	7.2	7.1.8 Violation of prerequisites of the CTC CTC items	
	1.2	7.2.1 FBlock EnhancedTestability (ET)	0 Q
		7.2.1 Folock Emanced restability (ET)	0 Q
		7.2.2 Multi-hode devices	
0	CTC		
8	8.1	specification	9
	0.1	8.1.1 TimingMaster wake-up	ر9 ۵
		8.1.2 CTC_2.1.3-1 – TimingSlave wake-up test	
	8.2	s_NetInterface_Normal_Operation – Unlock	15
	0.2	8.2.1 CTC 2.2.1-3 – Short unlock test	
		8.2.2 CTC 2.2.1-6 – Sudden signal off test	
		 8.2.2 CTC_2.2.1-6 – Sudden signal off test 8.2.3 CTC_2.2.1-7 – Shutdown flag present test 	
	8.3	Segmented transfer	
		8.3.1 CTC_2.8.4-1 – Segmented transfer rejection test	
		8.3.2 CTC_2.8.4-2 – Segmented transfer sending test	
		8.3.3 CTC_2.8.4-3 – Segmentation error test	
		8.3.4 CTC_2.8.4-7 – Segmented transfer buffer test	
		8.3.5 CTC_2.8.4-8 – Parallel segmented transfer reception test	
Ann	ex A (no	ormative) Measurement uncertainty for individual CTCs	
Bibli	iograpl	ıy	
	U 1		
		\mathcal{O}	

Foreword

ISO (the International Organization for Standardization) is a worldwide federation of national standards bodies (ISO member bodies). The work of preparing International Standards is normally carried out through ISO technical committees. Each member body interested in a subject for which a technical committee has been established has the right to be represented on that committee. International organizations, governmental and non-governmental, in liaison with ISO, also take part in the work. ISO collaborates closely with the International Electrotechnical Commission (IEC) on all matters of electrotechnical standardization.

The procedures used to develop this document and those intended for its further maintenance are described in the ISO/IEC Directives, Part 1. In particular, the different approval criteria needed for the different types of ISO documents should be noted. This document was drafted in accordance with the editorial rules of the ISO/IEC Directives, Part 2 (see www.iso.org/directives).

Attention is drawn to the possibility that some of the elements of this document may be the subject of patent rights. ISO shall not be held responsible for identifying any or all such patent rights. Details of any patent rights identified during the development of the document will be in the Introduction and/or on the ISO list of patent declarations received (see www.iso.org/patents).

Any trade name used in this document is information given for the convenience of users and does not constitute an endorsement.

For an explanation of the voluntary nature of standards, the meaning of ISO specific terms and expressions related to conformity assessment, as well as information about ISO's adherence to the World Trade Organization (WTO) principles in the Technical Barriers to Trade (TBT), see <u>www.iso.org/</u> iso/foreword.html.

This document was prepared by Technical Committee ISO/TC 22, *Road vehicles*, Subcommittee SC 31, *Data communication*.

A list of all parts in the ISO 21806 series can be found on the ISO website.

Any feedback or questions on this document should be directed to the user's national standards body. A complete listing of these bodies can be found at <u>www.iso.org/members.html</u>.

Introduction

The Media Oriented Systems Transport (MOST) communication technology was initially developed at the end of the 1990s in order to support complex audio applications in cars. The MOST Cooperation was founded in 1998 with the goal to develop and enable the technology for the automotive industry. Today, MOST¹) enables the transport of high quality of service (QoS) audio and video together with packet data and real-time control to support modern automotive multimedia and similar applications. MOST is a function-oriented communication technology to network a variety of multimedia devices comprising one or more MOST nodes.

Figure 1 shows a MOST network example.

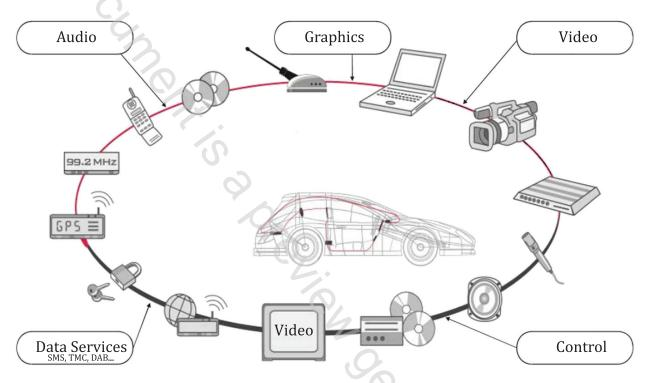


Figure 1 — MOST network example

The MOST communication technology provides:

- synchronous and isochronous streaming,
- small overhead for administrative communication control,
- a functional and hierarchical system model,
- API standardization through a function block (FBlock) framework,
- free partitioning of functionality to real devices,
- service discovery and notification, and
- flexibly scalable automotive-ready Ethernet communication according to ISO/IEC/IEEE 8802-3^[2].

MOST is a synchronous time-division-multiplexing (TDM) network that transports different data types on separate channels at low latency. MOST supports different bit rates and physical layers. The network clock is provided with a continuous data signal.

¹⁾ MOST[®] is the registered trademark of Microchip Technology Inc. This information is given for the convenience of users of this document and does not constitute an endorsement by ISO.

ISO 21806-5:2020(E)

Within the synchronous base data signal, the content of multiple streaming connections and control data is transported. For streaming data connections, bandwidth is reserved to avoid interruptions, collisions, or delays in the transport of the data stream.

MOST specifies mechanisms for sending anisochronous, packet-based data in addition to control data and streaming data. The transmission of packet-based data is separated from the transmission of control data and streaming data. None of them interfere with each other.

A MOST network consists of devices that are connected to one common control channel and packet channel.

In summary, MOST is a network that has mechanisms to transport the various signals and data streams that occur in multimedia and infotainment systems.

The ISO standards maintenance portal (<u>https://standards.iso.org/iso/</u>) provides references to MOST specifications implemented in today's road vehicles because easy access via hyperlinks to these specifications is necessary. It references documents that are normative or informative for the MOST versions 4V0, 3V1, 3V0, and 2V5.

The ISO 21806 series has been established in order to specify requirements and recommendations for implementing the MOST communication technology into multimedia devices and to provide conformance test plans for implementing related test tools and test procedures.

To achieve this, the ISO 21806 series is based on the open systems interconnection (OSI) basic reference model in accordance with ISO/IEC 7498-1^[1] and ISO/IEC 10731^[3], which structures communication systems into seven layers as shown in Figure 2. Stream transmission applications use a direct stream data interface (transparent) to the data link layer.

it, rean.

ISO 21806-5:2020(E)

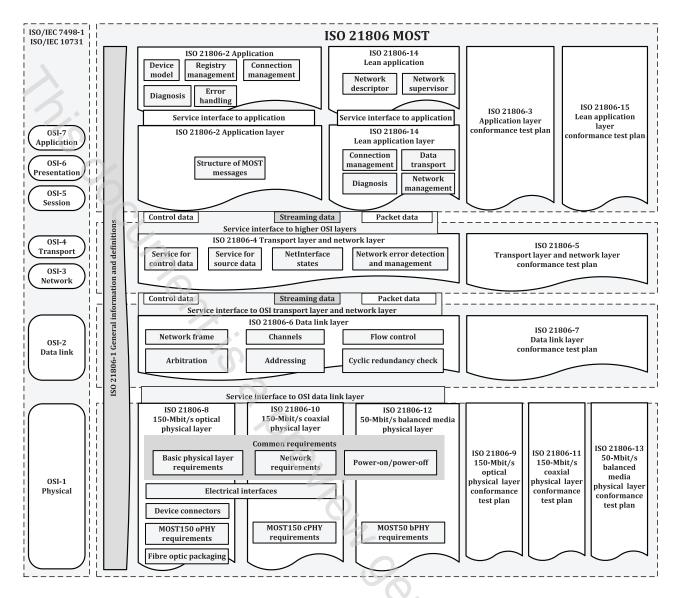


Figure 2 — The ISO 21806 series reference according to the OSI model

The International Organization for Standardization (ISO) draws attention to the fact that it is claimed that compliance with this document may involve the use of a patent.

ISO takes no position concerning the evidence, validity and scope of this patent right.

The holder of this patent right has assured ISO that he/she is willing to negotiate licences under reasonable and non-discriminatory terms and conditions with applicants throughout the world. In this respect, the statement of the holder of this patent right is registered with ISO. Information may be obtained from the patent database available at www.iso.org/patents.

Attention is drawn to the possibility that some of the elements of this document may be the subject of patent rights other than those in the patent database. ISO shall not be held responsible for identifying any or all such patent rights.

this document is a preview demendence of the document is a preview demendence of the document of the document

Road vehicles — Media Oriented Systems Transport (MOST) —

Part 5: **Transport layer and network layer conformance test plan**

1 Scope

This document specifies the conformance test plan (CTP) for the transport layer and network layer for MOST, a synchronous time-division-multiplexing network, as specified in ISO 21806-4.

This document specifies conformance test cases (CTCs) in the following categories:

- network layer services;
- data transport mechanism;
- dynamic behaviour of a node.

Interoperability testing is not in the scope of this document.

2 Normative references

The following documents are referred to in the text in such a way that some or all of their content constitutes requirements of this document. For dated references, only the edition cited applies. For undated references, the latest edition of the referenced document (including any amendments) applies.

ISO/IEC 9646-1:1994, Information technology — Open Systems Interconnection — Conformance testing methodology and framework — Part 1: General concepts

ISO 21806-1, Road vehicles — Media Oriented Systems Transport (MOST) — Part 1: General information and definitions

ISO 21806-2, Road vehicles — Media Oriented Systems Transport (MOST) — Part 2: Application layer

ISO 21806-4, Road vehicles — Media Oriented Systems Transport (MOST) — Part 4: Transport layer and network layer

3 Terms and definitions

For the purposes of this document, the terms and definitions given in ISO 21806-1, ISO 21806-2, ISO 21806-4, ISO/IEC 9646-1, and the following apply.

ISO and IEC maintain terminological databases for use in standardization at the following addresses:

- ISO Online browsing platform: available at https://www.iso.org/obp
- IEC Electropedia: available at http://www.electropedia.org/

3.1

REPEAT

pseudo code command for an iteration