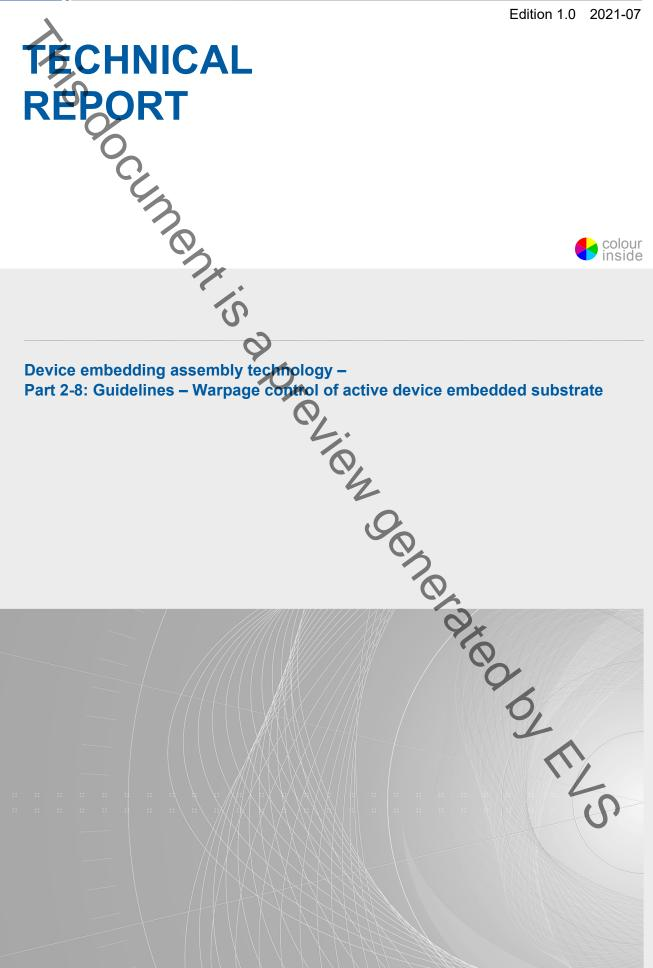


IEC TR 62878-2-8

Edition 1.0 2021-07





THIS PUBLICATION IS COPYRIGHT PROTECTED Copyright © 2021 IEC, Geneva, Switzerland

All rights reserved. Unless otherwise specified, no part of this publication may be reproduced or utilized in any form or by any means, electronic or mechanical, including photocopying and microfilm, without permission in writing from either JEC or IEC's member National Committee in the country of the requester. If you have any questions about IEC copyright or have an enquiry about obtaining additional rights to this publication, please contact the address below or your local IEC member National Committee for further information.

IEC Central Office 3, rue de Varembé CH-1211 Geneva 20 Switzerland

Tel.: +41 22 919 02 11 info@iec.ch www.iec.ch

About the IEC

The International Electrotechnical Commission (IEC) is the leading global organization that prepares and publishes International Standards for all electrical, electronic and related technologies.

About IEC publications

The technical content of IEC publications is kept under constant review by the IEC. Please make sure that you have the latest edition, a corrigendum or an amendment might have been published.

IEC publications search - webstore.iec.ch/advsearchform The advanced search enables to find IEC publications by a variety of criteria (reference number, text, technical committee, ...). It also gives information on projects, replaced and withdrawn publications.

IEC Just Published - webstore.iec.ch/justpublished Stay up to date on all new IEC publications. Just Published details all new publications released. Available online and once a month by email.

IEC Customer Service Centre - webstore.iec.ch/csc If you wish to give us your recupacy on the particular need further assistance, please contact the Customer Service If you wish to give us your feedback on this publication or Centre: sales@iec.ch.

IEC online collection - oc.iec.ch

Discover our powerful search engine and read freely all the publications previews. With a subscription you will always have access to up to date content tailored to your needs.

Electropedia - www.electropedia.org

The world's leading online dictionary on electrotechnology, containing more than 22 000 terminological entries in English and French, with equivalent terms in 18 additional languages. Also known as the International Electrotechnical Vocabulary (IEV) online.

F, so kn (EV) onh.



IEC TR 62878-2-8

Edition 1.0 2021-07



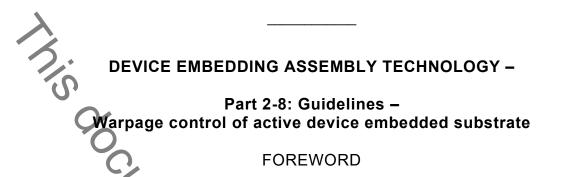
ICS 31.180; 31.190

Warning! Make sure that you obtained this publication from an authorized distributor.

CONTENTS

| FOREWORD | | | | |
|---|-------------------|--|----|--|
| 1 Scope | | | | |
| 2 | Norm | ative references | 5 | |
| 3 | Term | s and definitions | 5 | |
| 4 | | age driving force and resistance | | |
| | 4.1 | General | | |
| | 4.2 | Warpage driving force | | |
| | 4.3 | Warpage resistance | 6 | |
| | 4.4 | Determining parameters | | |
| 5 | Guide | Guideline for warpage of active device embedded substrate | | |
| | 5.1 | General | | |
| | 5.2 | Rigidity | 9 | |
| | 5.3 | Neutral axis | 9 | |
| | 5.4 | Typical example of low rigidity case | 10 | |
| | 5.5 | Typical example of high rigidity case | 11 | |
| 6 | | lusion | | |
| Bi | oliograp | hy | 14 | |
| Fig co | gure 1 – oling | - Warpage behaviour of device embedded substrate during heating and | 6 | |
| | | - Relationship between warpage and rigidity | | |
| | | - Parameters determining warpage | | |
| | | - Effects of dummy Cu design on warpage. | | |
| Figure 5 – Neutral axis of device embedded substrate | | | | |
| Figure 6 – Warpage behaviour of active device embedded substrate during heating and cooling | | | | |
| Fig | gure 7 – | - Measured and simulated warpage results of die embedded substrates with | | |
| Fig | gure 8 – | - Structure of die embedded package with high rigidit | 12 | |
| Fig | gure 9 – | - Simulated results on effect of die thickness on die embedded package | | |
| Wa | irpage | | 12 | |

INTERNATIONAL ELECTROTECHNICAL COMMISSION



- 1) The International Electrotechnical Commission (IEC) is a worldwide organization for standardization comprising all national electrotechnical committees (IEC National Committees). The object of IEC is to promote international co-operation on all questions concerning standardization in the electrical and electronic fields. To this end and in addition to other activities, IEC publishes International Standards, Technical Specifications, Technical Reports, Publicly Available Specifications (PAS) and Guides (hereafter referred to as "IEC Publication(s)"). Their preparation is entrusted to technical committees; any IEC National Committee interested in the subject dealt with may participate in this preparatory work. International, governmental and non-governmental organizations liaising with the IEC also participate in this preparation. IEC collaborates closely with the International Organization for Standardization (ISO) in accordance with conditions determined by agreement between the two organizations.
- 2) The formal decisions or agreements of IEC on technical matters express, as nearly as possible, an international consensus of opinion on the relevant subjects since each technical committee has representation from all interested IEC National Committees.
- 3) IEC Publications have the form of recommendations for international use and are accepted by IEC National Committees in that sense. While all reasonable efforts are made to ensure that the technical content of IEC Publications is accurate, IEC cannot be held responsible for the way in which they are used or for any misinterpretation by any end user.
- 4) In order to promote international uniformity, IEC National Committees undertake to apply IEC Publications transparently to the maximum extent possible in their national and regional publications. Any divergence between any IEC Publication and the corresponding national or regional publication shall be clearly indicated in the latter.
- 5) IEC itself does not provide any attestation of conformity. Independent certification bodies provide conformity assessment services and, in some areas, access to IEC marks of conformity. IEC is not responsible for any services carried out by independent certification bodies.
- 6) All users should ensure that they have the latest edition of this publication.
- 7) No liability shall attach to IEC or its directors, employees, servants or agents including individual experts and members of its technical committees and IEC National Committees for any personal injury, property damage or other damage of any nature whatsoever, whether direct or indirect, or for costs (including legal fees) and expenses arising out of the publication, use of, or reliance upon, this IEC Publication or any other IEC Publications.
- 8) Attention is drawn to the Normative references cited in this publication. Use of the referenced publications is indispensable for the correct application of this publication.
- 9) Attention is drawn to the possibility that some of the elements of this IEC Publication may be the subject of patent rights. IEC shall not be held responsible for identifying any or all such patent rights.

IEC TR 62878-2-8, which is a technical report, has been prepared by IEC technical committee 91: Electronics assembly technology.

The text of this Technical Report is based on the following documents:

| Draft | Report on voting |
|-------------|------------------|
| 91/1649/DTR | 91/1721/RVDTR |

Full information on the voting for its approval can be found in the report on voting indicated in the above table.

The language used for the development of this Technical Report is English.

This document was drafted in accordance with ISO/IEC Directives, Part 2, and developed in accordance with ISO/IEC Directives, Part 1 and ISO/IEC Directives, IEC Supplement, available at www.iec.ch/members_experts/refdocs. The main document types developed by IEC are described in greater detail at www.iec.ch/standardsdev/publications.

A list of all parts in the IEC 62878 series, published under the general title *Device embedding* assembly technology, can be found on the IEC website.

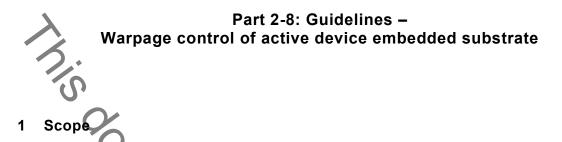
The committee has decided that the contents of this document will remain unchanged until the stability date indicated on the IEC website under webstore.iec.ch in the data related to the specific document. At this date, the document will be

- reconfirmed,
- withdrawn,
- replaced by a revised edition, or
- amended.

IMPORTANT – The 'colour inside logo on the cover page of this publication indicates that it contains colours which are considered to be useful for the correct understanding of its contents. Users should therefore print this document using a colour printer.

| 7 | |
|--------------|-----|
| Orolion Orol | |
| Q | |
| 0 | |
| 2 | |
| | |
| 2 | |
| | Q. |
| | 6 |
| | 6 |
| | I A |
| | 17 |
| | 5 |
| | |

DEVICE EMBEDDING ASSEMBLY TECHNOLOGY -



This part of IEC 62878 describes a warpage control of active device embedded substrate along with parameters for determining warpage, which are useful during package assembly. Warpage results are explained using warpage driving force, resistance and neutral axis, for typical die embedded substrate, where the discrete active dies are placed in the core of substrate and interconnected to the substrate by direct Cu bonding. The same principles are applicable in other device embedded substrates. Even though the detailed structure of other device embedded substrates might be different, the origin and determination of the parameters of warpage are the same and thus the purpose of this report is to help engineers improve the warpage behaviours of their products by applying this principle.

2 Normative references

IEC 60194 (all parts), Printed boards design, manufacture and assembly – Vocabulary

3 Terms and definitions

For the purposes of this document, the terms and definitions given in IEC 60194 and the following apply.

ISO and IEC maintain terminological databases for use in standardization at the following addresses:

- IEC Electropedia: available at http://www.electropedia.org
- ISO Online browsing platform: available at http://www.iso.org/obp

3.1

warpage

deviation from uniform flatness of the substrate for the range of thermal conditions experienced during the package to board assembly

Note 1 to entry: Warpage during board assembly can cause the device terminals to have open or short circuit connections after the reflow soldering operation. Certain package types, such as BGAs (ball grid arrays), have been found to be more susceptible to component warpage [1]¹.

Note 2 to entry: Package warpage depends on many factors including CTE mismatch between device constituents, assembly process, package design geometries, top and embedded die, substrate, etc. (x, y, & z). In addition, it can be related with use of IHS (integrated heat spreader), stiffener, or overmold (geometries and material choices include sealant/adhesives used), and other technology aspects of embedded design, embedded and external caps, use of GaA vs. SiO2, etc.

¹ Numbers in square brackets refer to the Bibliography.